



# Transmission Cost Database Update

25 November 2022

This webinar will be recorded and published on AEMO's website





We acknowledge the Traditional Owners of country throughout Australia and recognise their continuing connection to land, waters and culture.

We pay respect to their Elders past, present and emerging.





- 1. Visit www.sli.do
- 2. Enter #AEMO
- 3. Sign in with your name
- 4. Type your question



Please note that this forum will be recorded and published online.



## Welcome

Eli Pack





- Background
  - Timeline
  - Update focus
  - Objective
- Update insights
  - Building block updates
  - Adjustment factors, risks and indirect cost updates
  - Escalation factors
  - International Benchmark
  - Economic indexes
  - Basket of indexes
  - Parametric formulas
- Discussion
  - Questions taken on notice

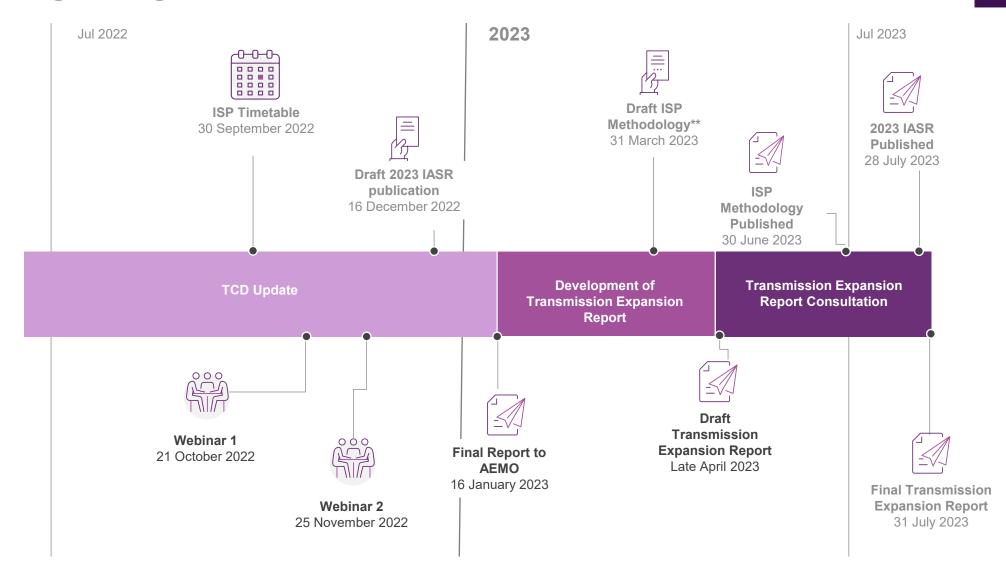


# Background

Christopher du Plessis



## **Timeline**







### **Transmission Cost Database**

### Macro tool

- Published on the AEMO website and used to develop cost estimates
- Produces excel workbook cost estimate files

### Cost & Risk Data

- Access within the macro tool and comprised of unit costs, escalation factors and risk allowances
- Unit costs, factors and allowances are calibrated with the latest project data

#### Master File

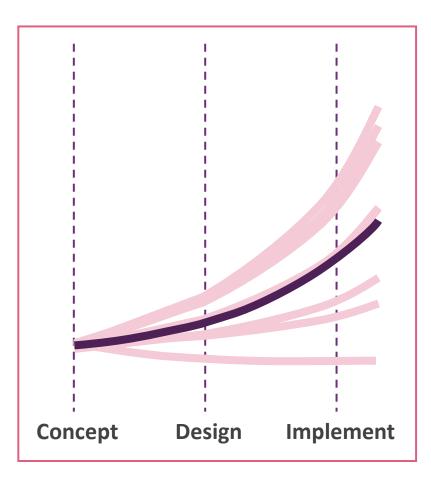
 Internal tool used to batch process cost estimates from previous macro tool files

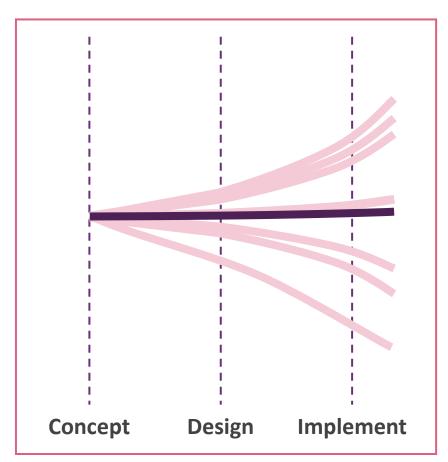
### **Objective**

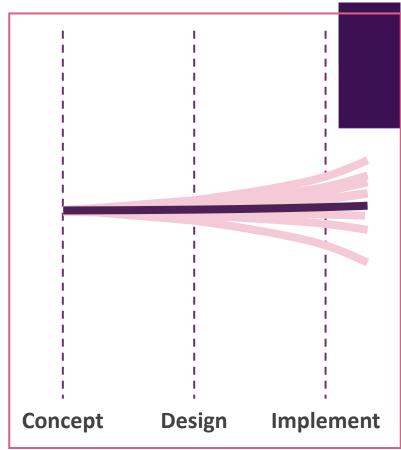


We had low estimates

We want them to stabilise ...and be more accurate









# Update insights

Patrick Ross-Taylor





- Project costs trending upwards
- Significant increases in property/easement costs
  - Impacted by landholder sentiment, more generous government projects, increases in agricultural land prices
- Significant increases in Environmental costs
  - New biodiversity schemes

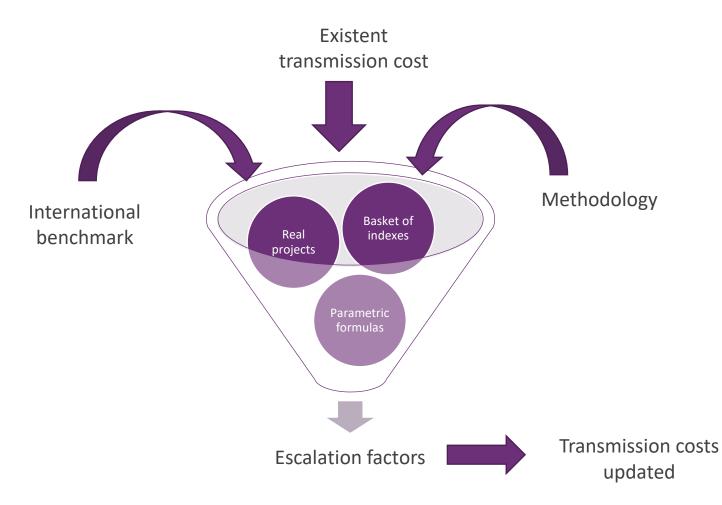


### Adjustment factor, risk, and indirect costs updates

- Adjustment factors for project conditions, location jurisdiction
- Known and Unknown risk factors
- Developing new "Expectations of Producer Price Index" adjustment factor
- Original Transmission Cost Database had limited project data from periods of high economic uncertainty and significant supply constraints, a greater upper range on macroeconomic risk factor
- Stakeholder engagement costs are increasing with increased expectations for stakeholder and community engagement
- Risks around Cultural Heritage and Social License are frequently underestimated







#### Advantages

- Take into account factors that most influence the formation of the costs of equipment, materials and services.
- Ability to update the costs at any time, ensuring a good approximation of the values practiced in the market.
- Balances the weights of different indexes inside each basket.
- Use of public economic data.





- The proposed methodology uses relevant and public available Australian economic indexes that impact directly each existent and new building blocks, by applying suitable weights to build customised basked of indexes in order to update the transmission database.
- > The international experience of our consultants and our database were used to adjust the weights of each economic index for each building block.

## **Economic indexes**



#### CPI

Measures
 household inflation
 and includes
 statistics about
 price change for
 categories of
 household
 expenditure.

## Iron smelting and steel manufacturing

- Bar, iron or steel, manufacturing.
- Steel alloy manufacturing.
- Structural steel shape manufacturing.

## Basic non-ferrous metal manufacturing

 aluminium, copper, silver, lead, zinc.

# Other electrical equipment manufacturing

 batteries, electric motors, generators, electricity transmission or distribution equipment, switchgear, switchboards, transformers, other electrical machinery

Sources: Australian Bureau of Statistics and Reserve Bank of Australia





### Electric cable and wire manufacturing

- Optical fibre cable, insulated
- Telecommunications cable
- Wire or cable, electric.
- Co-axial cable

## Petroleum refining and petroleum fuel manufacturing

- Oil or grease base stock
- Fuel oil

## Other heavy and civil engineering construction Australia

- Distribution line, electricity or communication, construction.
- Electrical machinery, heavy, installation (onsite assembly).
- Electricity power plant construction (except buildings).

## Engineering design and engineering consulting services

- Electrical engineering consulting service.
- Mechanical engineering consulting service.
- Civil engineering consulting service.
- Construction consulting service.
- Geotechnical engineering consulting service

## The Australian dollar trade-weighted index (TWI)

- The price of the Australian dollar in terms of a group (or 'basket') of foreign currencies based on their share of trade with Australia.
- TWI provides a broader measure of whether the Australian dollar is appreciating or depreciating against the currencies of its trading partners (17).

Sources: Australian Bureau of Statistics and Reserve Bank of Australia



## **Baskets of indexes**

Indexes	Basket 1	Basket 2	Basket 3	Basket 4	Basket 5	Basket 6	Basket 7	Basket 8	Basket 9
CPI	Χ		Χ		Χ	Χ		Χ	Χ
Iron smelting and steel manufacturing	Χ	Χ			Χ	Χ		Χ	
Basic non-ferrous metal manufacturing					Χ	Χ			
Other electrical equipment manufacturing			Χ		Χ	Χ			
Electric cable and wire manufacturing		Χ						Χ	
Petroleum refining and petroleum fuel manufacturing						Χ			
Other heavy and civil engineering construction				Χ					
Engineering design and engineering consulting services							Χ		
The Australian dollar trade-weighted index (TWI)		Х	Х		Х	Х		Х	





Basket 1	Basket 2	Basket 3	Basket 4	Basket 5
<ul> <li>Switchbay</li> <li>Construction of bays of GIS switchgear with circuit breakers and secondary system</li> <li>AIS site infrastructure</li> <li>Pre-fabricated demountable building to house substation secondary system</li> </ul>	<ul> <li>HVAC tunnel installed cable</li> <li>HVAC underground direct buried cable</li> <li>HVDC subsea cable</li> <li>HVDC underground direct buried cable</li> </ul>	■ Secondary system	<ul> <li>Civil and structural Works</li> <li>Electrical Works</li> <li>Testing &amp; Commissioning</li> </ul>	<ul> <li>CB (circuit breaker)</li> <li>CVT (current-voltage transformer)</li> <li>SA (surge arrestor)</li> <li>CT (current transformer)</li> <li>HVDC converters</li> <li>Modular Power flow controller</li> </ul>

Basket 6	Basket 7	Basket 8	Basket 9
■Phase shifting transformer ■SVC ■Reactor ■Capacitor ■Statcom ■Synchronous Condenser ■Transformer	<ul> <li>Design &amp; Survey</li> <li>Contractor Project</li> <li>Management &amp; Overheads</li> </ul>	<ul> <li>HVAC: second circuit strung on the vacant side of the double circuit tower</li> <li>HVAC line diversion</li> <li>HVAC with HTLS conductor</li> <li>HVDC – LCC</li> <li>HVDC - VSC</li> </ul>	<ul><li>Easement/ Property Costs</li><li>Environmental Offset Costs</li></ul>



## Parametric formulas

- Each building block has been assigned the most suitable basked of indexes with different weights applied for each economic index appropriate to that building block. The aim is to capture the main materials, labour and services that impact the cost of each equipment installed.
- The selection of the Australian economic indexes and their weights for each equipment and building blocks took into account internationally established and proven methods for updating the transmission costs. However, these weightings were adjusted to consider the differences between those countries, their energy markets and the National Electricity Market.
- The escalation factors are calculated by the following parametric formula that applies for each basked of index:

$$Escalation \ factor = \sum index \ variation \ x \ weight$$

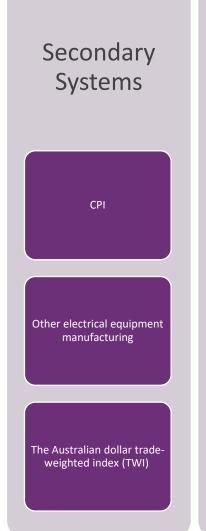
#### Basket of indexes for transformers and infrastructure works















## Parametric formulas for transformers and related infrastructure works



Index	Plant	Civil and structural Works	Electrical Works	Secondary Systems	Design & Survey	Testing & Commissioning	Index variation
	Weight	Weight	Weight	Weight	Weight	Weight	Set/21 - Jun/22
CPI	10%			20%			1.0535
Iron smelting and steel manufacturing	20%						1.1323
Basic non-ferrous metal manufacturing	20%						1.1662
Other electrical equipment manufacturin	40%			50%			1.0763
Petroleum refining and petroleum fuel							
manufacturing	5%						1.7843
Other heavy and civil engineering							
construction Australia		100%	100%			100%	1.0658
Engineering design and engineering							
consulting services					100%		1.0460
The Australian dollar trade-weighted							
index (TWI)	5%			30%			1.0131
<b>Escalation factors</b>	1.1354	1.0658	1.0658	1.0528	1.0460	1.0658	_

$$Escalation\ factor = \sum index\ variation\ x\ weight$$

### **Example 1**



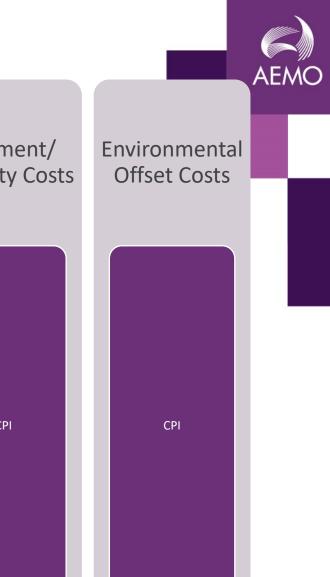
Transformer and associated civil, structural, electrical and secondary system

Nominal voltage: 500/330 kV

Details: 2 winding Tx (3ph) 1,000 MVA

Building blocks		Sep-21	Jun-22		
		<b>Estimated value</b>	<b>Escalation factors</b>	Estimated value	
Plant	\$	10,239,000	1.1354	11,625,733	
Civil and structural Works	\$	2,000,000	1.0658	2,131,600	
Electrical Works	\$	942,000	1.0658	1,003,984	
Secondary Systems	\$	100,000	1.0528	105,278	
Design & Survey	\$	471,000	1.0460	492,673	
Testing & Commissioning	\$	118,000	1.0658	125,764	
Total estimate of building blocks (direct costs)	\$	13,870,000		15,485,033	
Difference (%)				11.64%	

#### Basket of indexes for overhead lines



Civil and Contractor Easement/ Electrical Design & Plant structural Project Works Survey **Property Costs** Works Management CPI Electric cable and wire manufacturing Other heavy and Other heavy and Engineering design civil engineering civil engineering CPI and engineering CPI construction construction consulting services Australia Australia Iron smelting and steel manufacturing The Australian dollar trade-weighted index (TWI)

Sources: Australian Bureau of Statistics and Reserve Bank of Australia

### Parametric formulas for overhead lines



					Contractor			
Index	Plant	Civil and structural	Electrical	Design &	Project	Easement/	Environmental	Index variation
		Works	Works	Survey	Management	<b>Property Costs</b>	Offset Costs	ilidex variation
					& Overheads			
	Weight	Weight	Weight	Weight	Weight	Weight	Weight	Set/21 - Jun/22
CPI	10%					100%	100%	1.0535
Iron smelting and steel manufacturing	50%							1.1323
Electric cable and wire manufacturing	35%							1.1917
Other heavy and civil engineering								
construction Australia		100%	100%					1.0658
Engineering design and engineering								
consulting services				100%	100%			1.0460
The Australian dollar trade-weighted								
index (TWI)	5%							1.0131
Escalation factors	1.1392	1.0658	1.0658	1.0460	1.0460	1.0535	1.0535	

$$Escalation\ factor = \sum index\ variation\ x\ weight$$

## Example 2

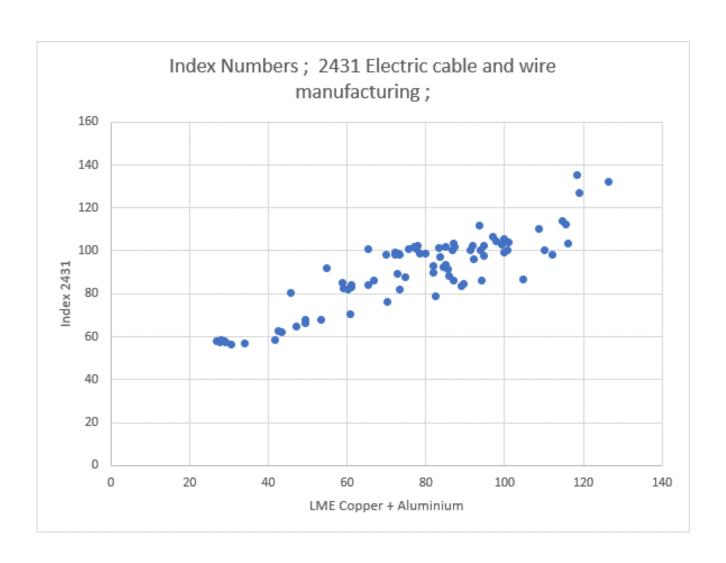


Overhead lines double circuit single tower, twin conductor per phase, 1886 MVA Nominal voltage: 330 kV

Building blocks		Sep-21	Jun-22			
		Estimated value	<b>Escalation factors</b>	Estimated value		
Plant	\$/km	489,306	1.1392	557,437		
Civil and structural Works	\$/km	388,758	1.0658	414,338		
Electrical Works	\$/km	277,863	1.0658	296,146		
Design & Survey	\$/km	65,417	1.0460	68,427		
Contractor Project Management & Overheads	\$/km	108,887	1.0460	113,898		
Easement/ Property Costs	\$/km	225,000	1.0535	237,030		
Environmental Offset Costs	\$/km	150,000	1.0535	158,020		
Total estimate of building blocks (direct costs)	\$/km	1,705,231		1,845,297		
Difference (%)				8.21%		



### Forecasting costs



We draw on publicly available forecasts/indicators and check that the indices track commodity price movements.

For example: This scatter plot demonstrates that our input index "Electric cable and wire" tracks with LME Copper and Aluminium prices (scatter plot quarterly numbers). This gives us confidence that we can draw upon the LME futures market for these commodities to give us an expectation of what that index would be in the future.





- Benchmarking the escalation factors against anonymised data from projects provided by AEMO.
- Use of appropriate futures market commodities prices as a proxy for long term prices forecasts.
- Draft Transmission Expansion Report late April 2023
  - Transmission Cost Database published
- Consultation on Draft Transmission Expansion Report
- Final Transmission Expansion Report 31 July 2023

## Discussion



- 1. Visit www.sli.do
- 2. Enter #AEMO
- 3. Sign in with your name
- 4. Type your question

Or sign in from the multimedia tab on the right side of Webex

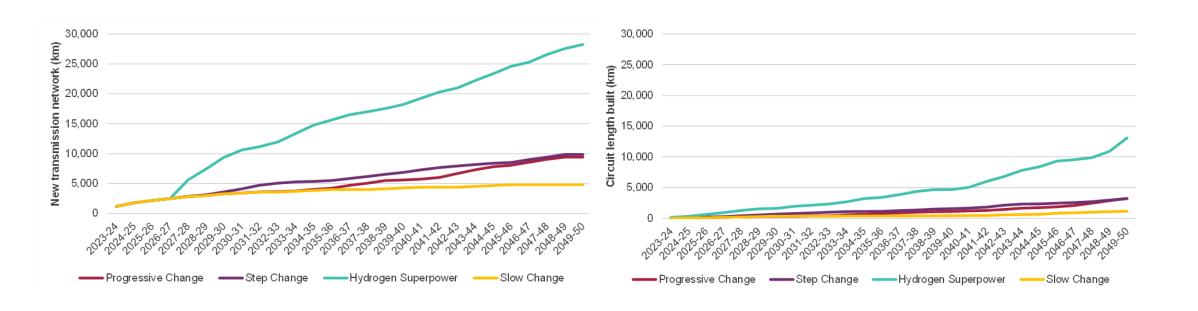


## Questions taken on notice

 How much of total project activity is connection transmission versus new and upgraded national transmission?



## Questions taken on notice





## Questions taken on notice

• Is it possible to have the list of projects currently in total project activity?





For more information visit

aemo.com.au